Spaulding Rehabilitation Hospital Boston

Jan 1, 2022-Dec 31,2022

Program Outcomes: All Adult Inpatient Groups

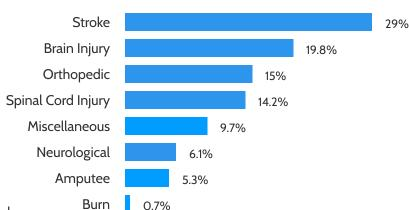
Helping our patients attain their greatest potential for independence

Persons Served

Spaulding Rehabilitation Hospital Boston (SRH) collects and reports information on the results achieved by our patients. This allows our staff to compare the functional improvement of SRH patients to similar patients across the nation.

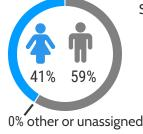
Patients Served by Diagnosis

SRH provides expert care for multiple Rehabilitation Impairment Categories.



2,009 patients in 2022

2022	SRH	Nation
Avg. Age	61	66
Avg. Length of Stay	21 days	15 days

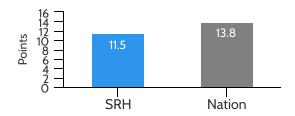


Functional Improvement Quality Measures 1

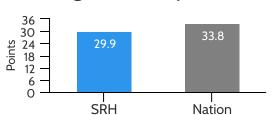
Multiple metrics are used to determine patient improvement throughout their inpatient stay. Patients are scored on their admission and again at discharge in the categories of Self-Care and Mobility, which includes multiple skills and abilities as shown in the graphic below. The improvements are measured by the change in score for both and can be compared with similar rehabilitation facilities. **Higher scores are better**.



Change in Self-Care Score



Change in Mobility Score



Therapy services are provided at a minimum of 15 hours per week (900 minutes over a rolling 7-day week from admission). All patients receive 24-hour physician & rehab nursing care.

Patient Experience ^{2,3}

At Spaulding Rehabilitation Hospital Boston (SRH), satisfaction with your experience is a high priority. SRH seeks patient feedback to continually improve the patient experience. Patients are surveyed just after discharge and again at 90 days to find out how they are functioning after leaving SRH. Higher scores are better.



Spaulding Rehabilitation Hospital Boston

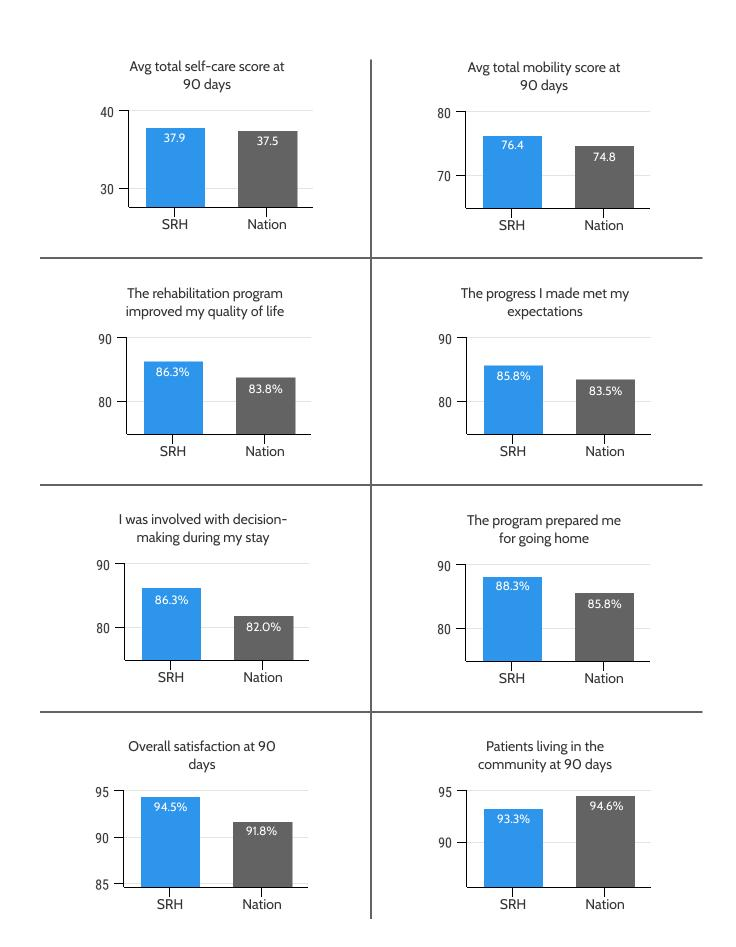
Jan 1, 2022-Dec 31,2022

All Adult Inpatient Program Outcomes

Helping our patients attain their greatest potential for independence

Maintaining Your Improvement After Discharge²

Spaulding Rehabilitation Hospital Boston (SRH) compares functional performance at discharge from our facility to 90-days post-discharge to assess how our patients are functioning in their home environment. The following categories show SRH against national benchmarks. **Higher scores are better.**



Spaulding Rehabilitation Hospital Boston

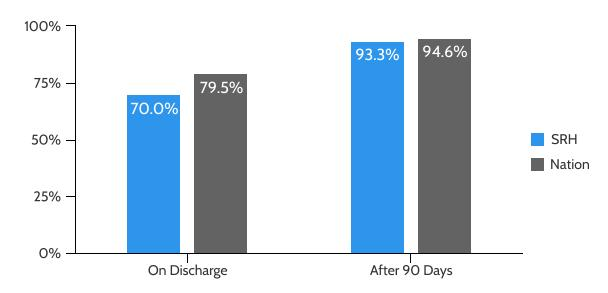
Jan 1, 2022-Dec 31,2022

All Adult Inpatient Program Outcomes

Helping our patients attain their greatest potential for independence

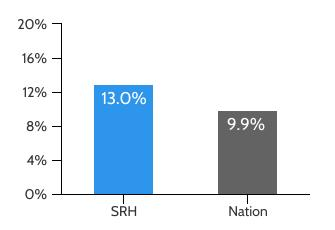
Discharge to Home/Community

Spaulding Rehabilitation Hospital Boston (SRH) discharges patients back to home at a rate below other similar facilities in the nation. 93.3% of SRH patients live in the community after 90 days.



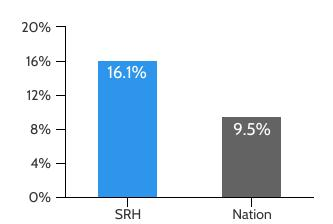
Discharge to Acute Care

SRH discharges patients back to acute care at a rate above other similar facilities in the the nation.

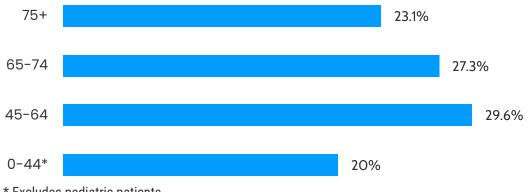


Discharge to Skilled Nursing Facility

SRH discharges patients to skilled nursing facilities at a rate above other similar facilities in the the nation.



Age Groups Served



* Excludes pediatric patients