Spaulding Cape Cod

Rehabilitation Hospital Jan 1, 2022-Dec 31,2022

Program Outcomes: Stroke Specialty

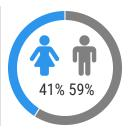
Helping our patients attain their greatest potential for independence

Persons Served

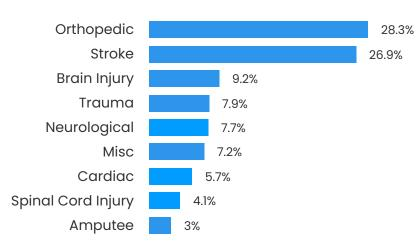
Spaulding Cape Cod Rehabilitation Hospital collects and reports information on the results achieved by our stroke patients. This allows our staff to compare the functional improvement of SCC patients to similar patients across the region and nation.

255 patients in 2022

2020	SCC	Region
Avg. Age	75	71
Avg. Length of Stay	16.4 days	15.5 days



Patients Served by Diagnosis



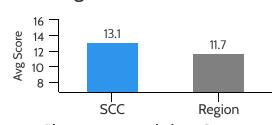
Functional Improvement Quality Measures ¹

Multiple metrics are used to determine patient improvement throughout their inpatient stay. Patients are scored on their admission and again at discharge in the categories of Self-care and Mobility, which includes multiple skills and abilities as shown in the graphic below. The improvements are measured by the change in score for both and can be compared with similar rehabilitation facilities. <u>Higher scores are better</u>.

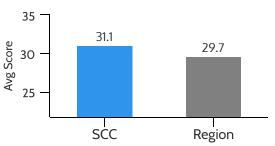


Wheelchair mobility

Change in Self-Care Score



Change in Mobility Score

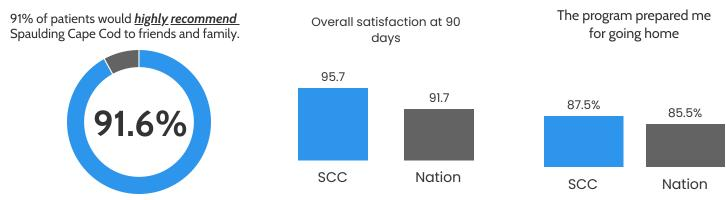


Therapy services are provided at a minimum of 15 hours per week (900 minutes over a rolling 7 day week from admission).

All patients receive 24 hour physician & rehab nursing care.

Patient Experience ^{2,3}

At Spaulding Cape Cod satisfaction with your experience is a high priority. SCC seeks patient feedback to continually improve the patient experience. Patients are surveyed just after discharge and again at 90 days to find out how our patients are functioning after leaving SCC. <u>Higher scores are better</u>.



Spaulding Cape Cod

Rehabilitation Hospital Jan 1, 2022-Dec 31,2022

Program Outcomes: Stroke Specialty

Helping our patients attain their greatest potential for independence

Maintaining Your Improvement After Discharge

SCC compares functional performance at discharge from our facility to 90-days post-discharge to assess how our patients are functioning in their home environment. The following categories show SCC against national benchmarks. <u>Higher scores are more favorable</u>.



Spaulding Cape Cod

Rehabilitation Hospital Jan 1, 2022-Dec 31,2022

Program Outcomes: Stroke Specialty

Helping our patients attain their greatest potential for independence

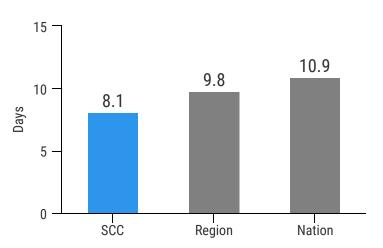
Discharge to Home/Community

SCC discharges patients back to home at a rate <u>comparable</u> to other similar facilities in the region.

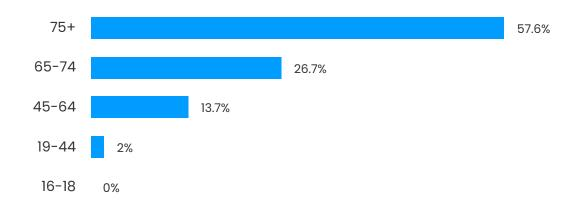
71.4% 72.6% 50% - SCC Region

Getting Started Sooner

SCC admits patients on average <u>sooner</u> from the initial diagnosis than the region/nation. This means you or your loved one can start rehabilitation and take advantage of this critical period for recovery.



Age Groups Served

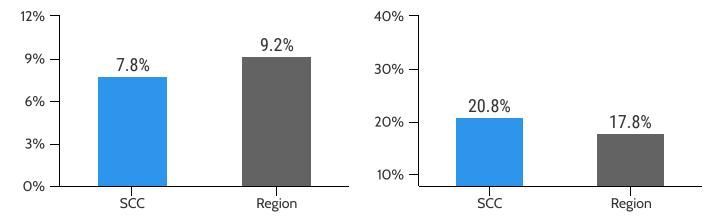


Discharge to Acute Care

SCC discharges patients back to acute care at a <u>lower</u> rate compared to similar facilities in the region.

Discharge to Skilled Nursing Facility

SCC discharges patient to SNF as a rate <u>comparable</u> to similar facilities in the region.



Source: 1. Uniform Data Systems (UDS), (2022). 2. MedTel Outcomes LLC (2022). 3. NRC Health (2022).